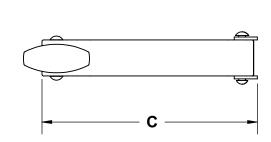
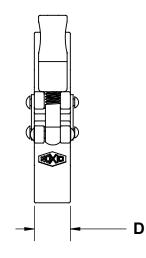
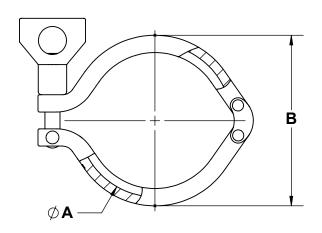
SIZE	UNITS	Α	В	С	D
13MHHM-DP100150	IN	2.1	2.5	3.8	0.8
13MHHM-DP100150	MM	54	64	96	19
13MHHM-DP200	IN	2.7	3.1	4.2	0.8
13MHHM-DP200	MM	67	79	108	19
13MHHM-DP250	IN	3.2	3.7	4.9	0.8
13MHHM-DP250	MM	81	94	123	19
13MHHM-DP300	IN	3.7	4.2	5.6	0.8
13MHHM-DP300	MM	94	106	143	19
13MHHM-DP400	IN	4.8	5.3	6.4	0.8
13MHHM-DP400	MM	122	135	162	19











The Right Connection™

## PROPRIETARY AND CONFIDENTIAL

This drawing is owned by Dixon Valve & Coupling Co. and shall be returned upon demand. It is loaned on condition that it shall not be copied or reproduced or submitted to others without the owners consent. In accepting it subject to this condition the recipient further agrees that this drawing or any design detail or concept disclosed herein shall not be used in any way detrimental to or in competition with the owner. If the recipent does not agree to the terms of this agreement they shall return this drawing immediately. The information contained in this drawing is subject to change without notice.

DO NOT SCALE THIS DRAWING

## DIXON [



U.S.A.

THE RIGHT CONNECTION  $^{\mathsf{TM}}$ 

DESCRIPTION:

DOUBLE PIN HEAVY DUTY CLAMP

MATERIAL(S):

PART NUMBER:

13MHHM-DP